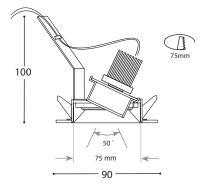


Single, twin, triple and double square high performance downlights mounted in a trimless configuration which allows them to be installed without a surface trim ring.

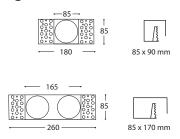
A perforated metal plate is fixed to the ceiling with a downstanding metal lip to allow for a 3mm skim of laster tight to the aperture.

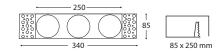


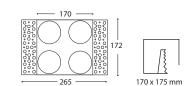
The lamp is set high in a deep glare reducing baffle. The fittings are directionally adjustable through  $360^{\circ}$  horizontally and  $50^{\circ}$  vertically.

The fitting is supplied with the control gear for ease of installation. Firehood options are available.









## Emergency

For information on Flexible Emergency Lighting Remote Power Packs see page 7A4. Transformers

For information on Altima's range of LED drivers and transformers please see page 1N. **Dimming** 

For information on Dimmer Packs see section 9.

LED Teo	chnical Data		
Material	Aluminium die-cast	Dimming	1-10v Dimmable with 81.1015
Finish	Black O White		Wafer Button Multiway
Cutout	85x90 / 85x170 / 85x250 / 170x175mm		Wafer Rotary 1-10v
LED	High Output 11w 1000 lumen 3000 Kelvin		DALI
CRI	80		Trailing Edge
Approvals	s 🕼 😰 🕸 🤆 🟹 🔝		



LED Swite	ch	LI	ED with Firehood	
	12.4951L.57	1.	2.4961L.57	
	12.4951L.57		2.4967L.57 2.4962L.57	
	12.4952L.57		2.4962L.57 2.4963L.57	
			2.4963L.57 2.4964L.57	
	12.4954L.57		2.4965L.57	
<u>ŏŏ</u>	12.49551.57	12	2.4903L.37	
	12.4956L.57	12	2.4966L.57	
Dimmable	e LED 1-10	D	immable LED with Firehood	
O	12.4951LD.57	12	2.4961LD.57	
00	12.4952LD.57	12	2.4962LD.57	
000	12.4953LD.57	12	2.4963LD.57	
0000	12.4954LD.57	12	2.4964LD.57	
88	12.4955LD.57	12	2.4965LD.57	
BP	12.4956LD.57	12	2.4966LD.57	
Dimmable	e DALI			
	12.4951LDD.57			
	12.4953LDD.57			
Dimmoble	Trailing Edge			
	e Trailing Edge			
	12.4951LDE.57			
12.4953LDE.57				
0000				
88	12.4955LDE.57	7		
Data				
Material	Alumini			
Cutout	See Pa	ge 1A3 00 lumen 3000 Kelvin		
	40.00 44 40.			
Lamp Wat		50 Iumen 5000 Reivin		
	80			

